

THE UTENSIL/POT WASHERS RANGE

A sum to the

maidaid

UTENSIL/POT WASHERS

Simplicity of use, excellent performance



The Maidaid Halcyon range of utensil and pot washers has been designed and built using the most advanced cadcam systems, taking specific use requirements into account.

Simplicity of use, excellent performance, ergonomics, high construction standards and reliability are the features that make these washers unique.

The wide range of available models makes these utensil and pot washers ideal for situations demanding a combination of high power and high productivity. They are especially suitable for pastry and ice-cream production, bakeries, butchers' shops and catering facilities in general.

To guarantee perfect hygiene and facilitate cleaning, all models feature a moulded, self-cleaning tank, with all welds above the water line. Moreover, all internal surfaces are rounded, and all the washing and rinsing lines are outside the tank.

Maidaid Halcyon So much more than just a dishwasher.

The sturdy, double-walled AISI 304 stainless steel construction, in addition to guaranteeing long-term reliability, reduces heat dispersion and noise to a minimum

U RANGE UTENSIL/POT WASHER FEATURES

- New advanced design, 'Smart' soft touch electronic user interface
- Self-diagnostics across the range
- Minimised footprint
- Rinse aid and detergent pumps fitted as standard
- Eleven wash cycles from 2 to 12 minutes
- MRT Maidaid Rinse Technology with breaktank
- Stainless steel, double wall construction with stainless steel chassis
- Vertically mounted wash pump self draining



Fully stainless scrap filter trays and baskets, ultimate strength and durability

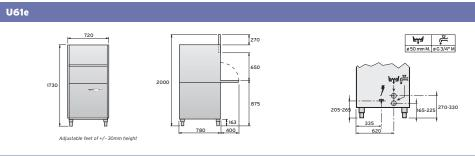
- Carefully designed moulded wash tank
- Internal pressure boosting pump
- Stainless steel wash and rinse arms
 Split door for easy access, lower section double skinned
- Stainless steel sliding rack
- All utensil/pot washers are supplied with one standard open basket rack
- Tray holders and cutlery insets illustrated are available separately
- U132e has twin 2.7 kW wash pumps
 U132e has option of split chamber
- operation



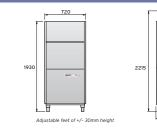


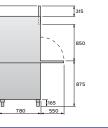
Stainless steel wash and rinse arms

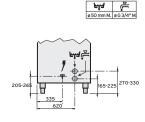
- **UTENSIL/POT WASHER** Dimensions
- MH Granular Pot Washer shown with round basket (included with machine) and service trolley (not included).



U61He

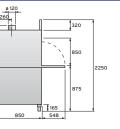


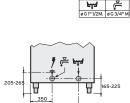




U70e

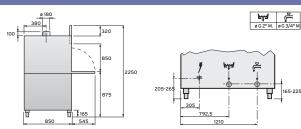




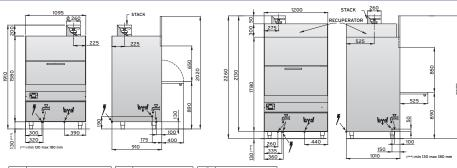


U132e





MH Granular 900



WATER CONNECTION 3/4" GAS

Perfect results under all washing conditions

All models are provided with a rinse system featuring a pressure-boosting pump and the innovative Thermorinse" system that guarantees constant rinsing temperature and pressure.

Thermorinse





For details of accessories to the **Utensil/Pot Washer** range, please contact us on 0845 130 8070 or visit our website www.maidaid.co.uk

GRANULAR POT WASHER FEATURES:

- High performance, driven granules wash power
- Eliminates pre-soaking of dirty pots and pans
- Five adjustable cycle times with or without granules
- Simple electronic controls with self-diagnostics
- Twin temperature display
- Double wall body with full high performance thermo-acoustic insulation
- Split door construction
- Super powerful 3 kW wash pump with AISI 316 stainless body and impellor
- Vertically mounted stainless wash and rinse arms
- Rotating wash basket, motor driven through safety clutch
- Easy clean moulded wash tank
- Easily accessed granules collection basket
- Fanned ventilation to minimise steam spillage at cycle end
- Full range of pots, tray and utensil holders available
- Supplied with baskets
- Rinse aid dispenser fitted as standard
- Detergent dispenser option available
- Use of original granules recommended

MH Granular 1000

TECHNICAL DATA

ile U61He U70

MH Granular MH Granular 900 1000

-

Technic	al Specificatio	n s	U61e	U61He	U70e	U132e	MH Granular 900	MH Granular 1000
Physical	Width Height Height with door open Depth Depth with door open Weight	mm mm mm mm kg	720 1730 2000 780 1180 170	720 1930 2215 780 1330 180	850 1930 2250 850 1398 205	1465 2030 2250 850 1398 350	1095 1910 2020 910 1310 303	1200 2260 2305 1010 1535 350
Racks	Basket size Inlet clearance Cycle time options Cycle times Maximum racks per hour Stainless racks supplied with machine	mm mm min	550x610 650 11 2 to 12 30 1 Open	550x610 850 11 2 to 12 30 1 Open	700x700 850 11 2 to 12 30 1 Open	1320x700 850 11 2 to 12 30 1 Open	750 Ø 635 6 4 to 12 15 Mixed starter set	850 Ø 635 6 4 to 15 15 Mixed starter set
Water	Water inlet Inlet water temperature Rinse system Supply pressure Water consumption per cycle Wash tank capacity Wash tank temperature (adjustable) Wash tank element Rinse boiler capacity Rinse boiler temperature (adjustable) Rinse boiler element Wash pump power	°C bar Litres C kW Litres C kW kW kW	3/4" 15 MRT 1 to 6 3 37 55 2.5 7 85 6 1.4	3/4" 15 MRT 1 to 6 3 37 55 2.5 7 85 6 2	3/4" 15 MRT 1 to 6 4 68 55 8 7 85 8 8 7 85 8 2.7	3/4" 15 MRT 1 to 6 7 131 55 9.5 17 85 9.5 2 x 2.7	3/4" 55 CRT 2 to 4 4.4 103 55 9 20 85 9 3	3/4" 10 CRT 2 to 4 5.5 120 55 9 15 85 9 3
Electric	Phase Power Power Self cleaning end of session cycle Smart electronics Half load program	kW amps/phase	3+N 7.4 11 Yes Yes No	3+N 8 12 Yes Yes No	3+N 11 16 Yes Yes No	3+N 15.5 22 Yes Yes Yes	3+N 12 17 No Yes No	3+N 12.2 17.5 No Yes No
Features	Rinseaid pump Detergent pump Internal breaktank		Yes Yes Yes	Yes Yes Yes	Yes Yes Yes	Yes Yes Yes	Yes No Yes	Yes No Yes
Additional Racks	Stainless open 550x610mm Stainless open 700x700mm Stainless open 1320x700mm Stainless insert for 8 baking pans Stainless insert for 5 baking pans Stainless insert for piping bags Stainless insert forkitchen tools Wide range of basket accessories	Code: MH101489 MH104099 MH101490 MH103454 MH101491 MH101492 MH103455	Yes No No Yes Yes Yes No	Suita Yes No No Yes Yes Yes Yes No	ble for: No Yes No Yes Yes Yes No	No No Yes Yes Yes Yes No	No No No No No Yes	No No No No No Yes

Quality Control

Quality of product and after-sales service is based on the operation of systems to the internationally recognised quality standard BS EN ISO 9002. However, above all else, quality of service results from the abilities, motivation and teamwork of people within the company.





All Maidaid Halcyon equipment carries the European 'CE' identification. The 'CE' mark signifies that all glasswashers and dishwashers will have been subjected to a thorough examination of all circuitry, components, electromagnetic compatibility and overall safety.

Your Local Distributor

KiD Catering Equipment Oaktree Court Business Centre Mill Lane, Ness, Wirral Cheshire CH64 8TP Tel: 0333 123 2450 sales@kidcatering.com

CDL02/11/8149

CDLO2/I In the event of further technical development we reserve the right to alter our design and specification without notice

Designed & produced by Carlton Design Ltd 01702 420228 www.carltondesign.co.uk